

A perfect partner for prototyping, pre-series and series

Service offered by:





INDEX

- 1. Company
- 2. Location
- 3. Services
- 4. Operation
- 5. Guarantees
- 6. Samples
- 7. Contact



COMPANY PRESENTATION

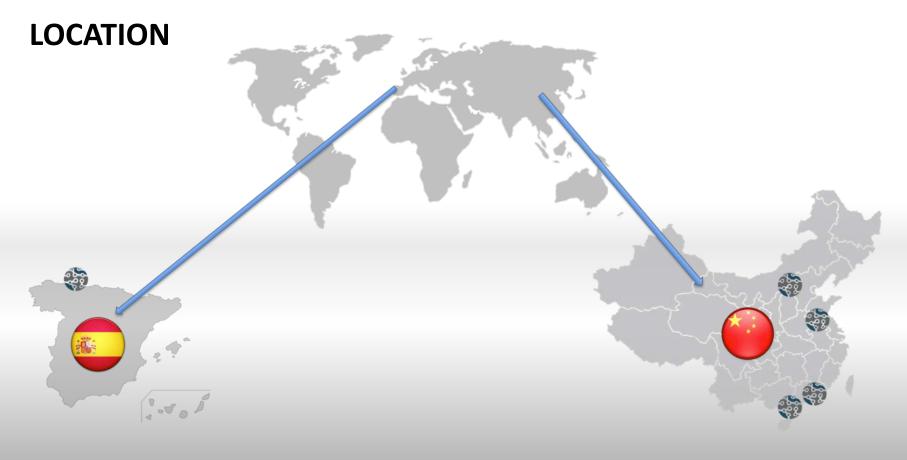
Following its line of services specialization, **PRODICEX SOLUTIONS, S.L. creates the brand PROTOSPAIN** with the aim of offering manufacturing services of rapid prototyping, pre-series, prototype molds and serial production molds.

Therefore, its manufacturing plants are equipped with state-of-the-art technology, have highly qualified personnel, are extremely flexible and offer a great production capacity, allowing them to provide the maximum level of service to their clients and to meet their deadlines, quality and pricing commitments.

The professional background in the industry of PRODICEX SOLUTIONS, S.L.

partners **and its broad experience** with more than 10 years carrying out multiple projects in different areas, together with the satisfaction and recognition of their clients, **have always been their best credentials.**







SERVICES

MAIN TECHNOLOGIES

- 1. Prototyping and pre-series
 - CNC machining \rightarrow 3 axis, 3+2 axis and 5 axis
 - Silicone rubber injection molding
 - Stereolithography (SLA)
 - Selective laser sintering (SLS)
 - Reaction Injection Molding (RIM)
- 2. Prototyping molds
- 3. Serial production molds



SERVICES

Materials

We have a wide range of materials to manufacture your parts, whether they are plastic or metal parts. We can provide a detailed technical data sheet to verify its properties, if required by the client.

Finishes

We offer all types of finish, from different levels of polish (ranging from a simple deburring to a mirror polish) to painted, anodized, screen printed, pad printed, etc.

Tolerances

Although we can get tolerances of up to \pm 0.02 mm (0.0008 in) in metal parts, in general terms we guarantee tolerances of \pm 0.04 mm (0.0015 in) in plastic and metal materials.



OPERATION

PROTOTYPING AND PRE-SERIES QUOTATION

Normally, we can elaborate a quote in 24 hours from the reception of the required information, consisting of:

- 3D Files in solid format (IGS, STEP or CATIA, mainly).
- **2. Surface finishes:** Directly from the machining process, industrial or mirror polish.
- **3. Special finishes:** Machining minimum radii, anodized, painted, UVI treatment, surface finishes affecting its texture, etc.
- 4. Number of units or escalation.
- **5. Material** desired for the parts.
- Other requirements including inserts, threaded inserts, added or assembled parts, dimensional reports, etc.
- **7.** We have a model NDA agreement in case the client wishes to sign it and does not have its own.
- 8. The quotation will detail all the points aforementioned.



OPERATION

PROTOTYPING MOLDS AND SERIAL PRODUCTION MOLDS QUOTES

Normally, we can elaborate a quote in 24-72 hours from the reception of the required information, consisting of:

- **1. 3D Files** in solid format (IGS, STEP or CATIA, mainly).
- **2. Surface finishes** implying mold texturing.
- 3. Additional special finishes: Painted, screen printed, UVI treatment, etc.
- 4. Number of units to be injected each time and number of units expected of the product.
- **5. Material** chosen to be injected into the parts.
- **6. Other requirements** including inserts, threaded inserts, added or assembled parts, dimensional reports, etc.
- **7.** We have a model NDA agreement in case the client wishes to sign it and does not have its own.
- 8. The quotation will detail all the points aforementioned.



GUARANTEES

QUALITY

The continuous investment in the most advanced technology and the ongoing improvement of our processes, allow us to offer our clients a final product with the most demanding finishes.

DEADLINE

Our output capacity allow us to offer a strong competitive advantage guaranteeing strict deadlines.

PRICE

The economies of scale achieved in manufacturing, allow us to reduce the price and increase the profit margins of our customers.



SAMPLES

Below you can find a brief sample of the pieces manufactured with different materials and using different technologies, indicating the finish levels and tolerances, as well as transportation and manufacturing lead times estimations for your information.

Nowadays, we stay focused on the automotive industry, carrying out several projects, specially in functional lighting but we have also carried out projects in rear mirrors, bumpers, rear and front lighting, logos, interior parts (functional), etc.

FLAP - MOTOR CASE



ibai a	Process / Technology		Mech. CNC (5 Axis)
	Material		Aluminum AL-6061T6
	Surface finishing		Mechanized
-	Treatments		-
>	Tolerances		+/- 0,04 mm
	Mech. Min. Radius		1,00 mm
	Sector		Automotive
	Leadtime - Total		12 Days
	Measurements (L X V	W X H) cm	26 X 16 X 8
		•	









CARDAN CASE



_			
10:01 m	Process / Technol	ogy	 Mechanized CNC
	Material		 Aluminum AL-6061T6
3 2	Surface finishing		 Mechanized
3	Treatments		 -
*	Tolerances		 +/- 0,04 mm
	Mech. Min. Radiu	s	 1,00 mm
	Sector		 Automotive
Ů	Leadtime - Total		 12 Days
	Measurements	(L X W X H) cm	28 X 18 X 8









FINS - TURBO



1 <u>1991</u> 10	Process / Technology	 Mech. CNC (5 Axis)
	Material	 Aluminum AL-6061T6
	Surface finishing	 Mirror polished
3	Treatments	 -
*	Tolerances	 +/- 0,04 mm
	Mech. Min. Radius	 1,00 mm
	Sector	 Automotive
	Leadtime - Total	 9 Days
	Measurements (L X W X H) cm	8 X 8 X 4











PLATE - METAL



_		
	Process / Technology	 · cut, bending, punching
	Material	 Stainless Steel
	Surface finishing	 Deburred
	Treatments	 No
*	Tolerances	 +/- 0,2 mm
	Mech. Min. Radius	 No
	Sector	 Devices
Ö	Leadtime - Total	 10 Days
	Measurement (L X W X H) cm	







FLAP - MOTORCYCLE



_		
Dal	Process / Technology	 Molded by carbon fiber
 	Material	 Carbon fiber
	Surface finishing	 Glossy polished
3	Treatments	 No
*	Tolerances	 +/- 0,5 mm
	Mech. Min. Radius	 No
	Sector	 Automotive
Ö	Leadtime - Total	 15 Days
	Measurement (L X W X H) cm	








	Process / Technol	ogy	 Mech. CNC (5 Axis)
	Material		 Aluminum AL-6061T6
	Surface finishing		 Mechanized
3	Treatments		 -
*	Tolerances		 +/- 0,04 mm
	Mech. Min. Radiu	s	 1,00 mm
	Sector		 Automotive
Ö	Leadtime - Total		 11 Days
	Measurements	(L X W X H) cm	22 X 7 X 5












	Process / Technol	ogy	 Mech. CNC (5 Axis)
	Material		 Stainless Steel 2311
	Surface finishing		 Mechanized
3	Treatments		 -
*	Tolerances		 +/- 0,04 mm
	Mech. Min. Radiu	S	 1,00 mm
	Sector		 Automotive
	Leadtime - Total		 11 Days
	Measurements	(L X W X H) cm	16 X 6 X 4
1=15			













10al 11	Process / Technol	ogy	 Mechanized CNC
	Material		 Aluminum AL-6061T6
	Surface finishing		 Mechanized
3	Treatments		 -
*	Tolerances		 +/- 0,04 mm
	Mech. Min. Radiu	s	 1,00 mm
	Sector		 Automotive
	Leadtime - Total		 11 Days
	Measurements	(L X W X H) cm	12 X 4 X 6













10 a 1	Process / Technology	 Mechanized CNC
	Material	 PMMA
	Surface finishing	 Mechanized
3	Treatments	 -
*	Tolerances	 +/- 0,04 mm
	Mech. Min. Radius	 0,15 mm
M AAA	Sector	 Automotive
Ö	Leadtime - Total	 9 Days
	Measurements (L X W X H) cm	8 X 8 X 6










PILOT FILTER 1



	Process / Technology	 Mechanized CNC
	Material	 PMMA
	Surface finishing	 Mirror polished (Steam)
-	Treatments	 -
*	Tolerances	 +/- 0,04 mm
	Mech. Min. Radius	 0,15 mm
	Sector	 Automotive
Ů	Leadtime - Total	 11 Days
	Measurements (L X W X H) cm	32 X 14 X 2










PILOT FILTER 2




10 a 1 a 1	Process / Technolo	pgy	 Mechanized CNC
	Material		 PMMA
	Surface finishing		 Mirror polished (Steam)
3	Treatments		 -
*	Tolerances		 +/- 0,04 mm
	Mech. Min. Radius	;	 0,15 mm
	Sector		 Automotive
	Leadtime - Total		 10 Days
	Measurements	(L X W X H) cm	27 X 7 X 2











FILTER 3




IDGI (1)	Process / Technology	 Mechanized CNC
	Material	 PMMA
	Surface finishing	 Mirror polished (Steam)
3	Treatments	 -
*	Tolerances	 +/- 0,04 mm
	Mech. Min. Radius	 0,15 mm
	Sector	 Automotive
	Leadtime - Total	 10 Days
	Measurements (L X W X H) cm	28 X 10 X 0,2










FILTER 4



IA
d
-
n
m
e
ys
2
r









BEZEL



10 dl 11	Process / Technol	ogy	 Mechanized CNC
	Material		 PMMA
	Surface finishing		 Mirror polished
3	Treatments		 -
*	Tolerances		 +/- 0,04 mm
	Mech. Min. Radiu	s	 0,5 mm
	Sector		 Automotive
Ů	Leadtime - Total		 10 Days
	Measurements	(L X W X H) cm	36 X 10 X 6









LIGHT GUIDE



ID OIL	Process / Technology		Mechanized CNC
	Material		PMMA
3 2	Surface finishing		Mirror polished (Steam)
===	Treatments		*
*	Tolerances		+/- 0,04 mm
	Mech. Min. Radius	*******	0,1 mm
	Sector		Automotive
Ö	Leadtime - Total		10 Days
	Measurements (L X W X H) cm		38 cm











LIGHT GUIDE VACUUM CASTING

Process / Technology

Leadtime - Total



	ED:	21	
		_	
Г		,	ı









Tolerances +/- 0,05 mm



Mech. Min. Radius -----),10 mm In master piece



Sector ----- Automotive



12 Days

Vacuum Casting



Measurement (L X W X H) cm ----- 39 cm













SUPPORT - CELL



10:01 m =	Process / Technology	 Mechanize CNC
	Material	 PMMA
3 2	Surface finishing	 Mirror polished
3	Treatments	 No
*	Tolerances	 +/- 0,05 mm
	Mech. Min. Radius	 No
Ma ā	Sector	 Biotechnology
Ö	Leadtime - Total	 7 Days
	Measurement (L X W X H) cm	4x4x2 cm







CAR CONSOLE



1001 III	Process / Technol	logy	 Mechanized CNC
	Material		 ABS, PMMA
	Surface finishing		 Mirror polished
3	Treatments		 Painting / Pad printing
*	Tolerances		 +/- 0,04 mm
	Mech. Min. Radiu	s	 2,0 mm
	Sector		 Automotive
	Leadtime - Total		 9 Days
	Measurements	(L X W X H) cm	26 X 24 X 4









TABLET 1



	Process / Technology		Mechanized CNC
	Material		ABS, AL, PC, PIEL SINT.
3 2	Surface finishing		Mirro polished
3	Treatments		Painted / Anodized
*	Tolerances		+/- 0,04 mm
	Mech. Min. Radius		2,0 mm
	Sector		Devices
Ö	Leadtime - Total		9 Days
	Measurements (L X W X H) c	m	26 X 18 X 2









TABLET 2



ibai a	Process / Technol	ogy	 Mechanized CNC
	Material		 ABS, AL, PC
	Surface finishing		 Mirror polished
3	Treatments		 Painted / Anodized
*	Tolerances		 +/- 0,04 mm
	Mech. Min. Radiu	s	 2,0 mm
	Sector		 Devices
	Leadtime - Total		 9 Days
	Measurements	(L X W X H) cm	24 X 20 X 0,6
1=10			









METAL CASE



10di 11	Process / Technol	logy	 Mechanized CNC
	Material		 Aluminum AL-6061T6
5 0	Surface finishing		 Mechanized
3	Treatments		 Anodized / Pad printing
*	Tolerances		 +/- 0,04 mm
	Mech. Min. Radiu	ıs	 1,00 mm
	Sector		 Devices
	Leadtime - Total		 10 Days
	Measurements	(L X W X H) cm	13 X 8 X 3
-			









MOBILE PHONE 1



 ≅	Process / Technology	1	 Mechanized CNC
	Material		 ABS, AL, PC
	Surface finishing		 Mirror polished
3	Treatments		 Anodized
*	Tolerances		 +/- 0,04 mm
	Mech. Min. Radius		 1,0 mm
L A	Sector		 Devices
	Leadtime - Total		 9 Days
	Measurements (L	X W X H) cm	14 X 6 X 0,6









MOBILE PHOE 2



ibai a	Process / Technol	logy	 Mechanized CNC
	Material		 ABS, AL, PC
	Surface finishing		 Mirror polished
3	Treatments		 Anodized
*	Tolerances		 +/- 0,04 mm
	Mech. Min. Radiu	ıs	 1,0 mm
i i i	Sector		 Devices
Ö	Leadtime - Total		 9 Days
	Measurements	(L X W X H) cm	14 X 6 X 0,6









SMARTWATCH



IDGI 🗊	Process / Technol	ogy	 Mechanized CNC
	Material		 ABS, PU, PC
	Surface finishing		 Painted
3	Treatments		 -
*	Tolerances		 +/- 0,04 mm
	Mech. Min. Radiu	s	 1,0 mm
	Sector		 Devices
	Leadtime - Total		 9 Days
	Measurements	(L X W X H) cm	7 X 5 X 2









VACCUM CLEANER



IDGI III	Process / Technol	ogy	 Mechanized CNC
	Material		 AL (AL7075), PC, ABS
	Surface finishing		 Mirror polished
3	Treatments		 Painted / Anodized
*	Tolerances		 +/- 0,04 mm
	Mech. Min. Radiu	s	 1,00 mm
	Sector		 Devices
Ö	Leadtime - Total		 11 Days
	Measurements	(L X W X H) cm	40 X 22 X 28









MIXER



 ≡	Process / Technology		 Mechanized CNC
	Material		 AL (AL7075), PC, ABS
	Surface finishing		 Mirror polished
3	Treatments		 l/Anodized/Pad printing
*	Tolerances		 +/- 0,04 mm
	Mech. Min. Radiu	ıs	 1,00 mm
	Sector		 Devices
Ů	Leadtime - Total		 11 Days
	Measurements	(L X W X H) cm	26 X 26 X 28









SAMPLES FINISHINGS IN PC



	Process / Technol	ogy	 Mechanized CNC
	Material		 PC
	Surface finishing		 Mirror polished
3	Treatments		 -
*	Tolerances		 +/- 0,04 mm
	Mech. Min. Radiu	s	 0,15 mm
	Sector		 Automotive
Ů	Leadtime - Total		 9 Days
	Measurements	(L X W X H) cm	18 X 6 X 2
1-21			









FAN



IDQI T	Process / Technology		 Mecaniz. CNC (5 Axis)
	Material		 ABS
3 2	Surface finishing		 Mechanized
3	Treatments		 -
*	Tolerances		 +/- 0,04 mm
	Mech. Min. Radius	s	 1,00 mm
	Sector		 Devices
Ů	Leadtime - Total		 9 Days
	Measurements	(L X W X H) cm	32 X 32 X 4











PRINTER



	Process / Technol	ogy	 Mechanized CNC
	Material		 ABS
5 0	Surface finishing		 Mechanized
3	Treatments		 -
*	Tolerances		 +/- 0,04 mm
	Mech. Min. Radiu	s	 1,00 mm
	Sector		 Devices
	Leadtime - Total		 9 Days
	Measurements	(L X W X H) cm	42 X 16 X 6
- L			









CONTACT





César Burón Alonso
Managing partner – Projects
cesar.buron@prodicex.com
+34 626 10 17 06

Gonzalo García Jul

Managing partner – Operations
gonzalo.garcia@prodicex.com
+34 630 43 69 75

Prodicex Solutions, S.L.

CEEI – Centro Europeo de Empresas e Innovación
Parque Tecnológico de Asturias.
Zip code: 33428
Llanera (Arroyo)
Asturias
Spain

PROTOSPAIN IS A REGISTERED TRADEMARK OF PRODICEX SOLUTIONS, S.L.